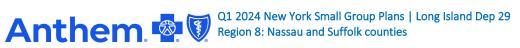



Plan Name	Anthem Platinum EPO 5/25 0%, Dep 29	Anthem Platinum Blue Access EPO 5/25 0%, Dep 29	Anthem Platinum Connection EPO 5/25 200 10%, Dep 29	Anthem Platinum EPO 20/40 0%, Dep 29
Contract Code	A2SZ	9Y36	9Y5V	9Y2D
remium				
Individual	\$1,530.59	\$1,404.26	\$1,290.70	\$1,517.81
Individual + Spouse	\$3,061.18	\$2,808.52	\$2,581.40	\$3,035.62
Individual + Child(ren)	\$2,602.00	\$2,387.24	\$2,194.19	\$2,580.28
Family	\$4,362.18	\$4,002.14	\$3,678.50	\$4,325.76
an Name	Anthem Platinum EPO 5/25 0% WH, Dep 29	Anthem Platinum Blue Access EPO 5/25 0% WH, Dep 29	Anthem Platinum Connection EPO 5/25 200 10% WH, Dep 29	Anthem Platinum EPO 20/40 0% WH, Dep 2
ontract Code	A2SA	9Y52	9Y28	A2RD
anced Embedded Dental and Vision Premium				
Individual	\$1,555.66	\$1,427.44	\$1,313.26	\$1,542.75
Individual + Spouse	\$3,111.32	\$2,854.88	\$2,626.52	\$3,085.50
Individual + Child(ren)	\$2,644.62	\$2,426.65	\$2,232.54	\$2,622.68
Family	\$4,433.63	\$4,068.20	\$3,742.79	\$4,396.84
n Details				
Network	PPO/EPO	Blue Access	Connection	PPO/EPO
National Access via Bluecard Program	Full Access	Full Access	Full Access	Full Access
Gatekeeper	No	No	No	No
Rx Network	Base with R90	Base with R90	Advantage with R90	Base with R90
Formulary	Traditional Open	Traditional Open	Select	Traditional Open
Creditability Coverage Status	Pass	Pass	Pass	Pass
Embedded / Non-Embedded Medical Deductible	Embedded	Embedded	Embedded	Embedded
n Benefits				
INN Deductible (Ind / Fam)	\$0/\$0	\$0/\$0	\$200/\$600	\$0/\$0
OON Deductible (Ind / Fam)	-	-	-	-
NN Coinsurance	0%	0%	10%	0%
OON Coinsurance	-	-	-	-
INN Out of Pocket Max (Ind / Fam)	\$3,700/\$7,400	\$3,700/\$7,400	\$2,500/\$5,000	\$3,000/\$6,000
OON Out of Pocket Max (Ind / Fam)	-	-	-	-
Preferred Virtual PCP: TeleHealth & Medical Chat via KHealth/LHO	\$0	\$0	\$0	\$0
Primary Care Visit	\$5	\$5	\$5	\$20
Specialist Visit	\$25	\$25	\$25	\$40
Emergency Room	\$300	\$300	Ded, then \$300 Copay	\$300
Urgent Care	\$75	\$75	\$75	\$50
npatient Facility	\$400	\$400	Ded, then \$500 Copay	\$500
Ambulatory Surgical Center/Outpatient Facility Surgery	\$50/\$300	\$50/\$300	\$50/Ded, then \$500 Copay	\$50/\$500
Preferred Lab / Preferred Office Lab	\$0	\$0	\$0	\$0
INN Lab (Office; Outpatient Hospital)	\$0/\$0	\$0/\$0	\$5/Ded, then \$25 Copay	\$0/\$0
INN X-Ray (Office; Outpatient Hospital)	\$50/\$150	\$50/\$150	\$50/Ded, then \$150 Copay	\$50/\$150
INN Adv Diagnostic Imaging (Office; Outpatient Hospital)	\$150/\$250	\$150/\$250	\$150/Ded, then \$250 Copay	\$150/\$250
Rx Deductible	Tiers 2 & 3, \$100/\$200	Tiers 2 & 3, \$100/\$200	Tiers 2 & 3, \$100/\$200	Tiers 2 & 3, \$100/\$200
Rx Copay (Tier 1 / 2 / 3) 1) Anthem Blue Cross and	\$10/\$35/\$70 d Blue Shield is the trade name of Anthem HealthChoice HMO, Inc. and Ant	\$10/\$35/\$70 hem HealthChoice Assurance, Inc. Anthem Blue Cross and Blue Shield HP is the trade	\$10/\$50/\$90 name of Anthem HP, LLC. Independent licensees of the Blue Cross and Blue Shield Ass.	\$10/\$35/\$70 ociation. Anthem is a registered trademark of Anthem Insurance Con



Plan Name	Anthem Platinum Blue Access EPO 20/40 0%, Dep 29	Anthem Platinum Connection EPO 20/40 0%, Dep 29	Anthem Platinum Blue Access EPO 15/35 300 10%, Dep 29	Anthem Platinum Connection EPO 15/35 300 10% 29
iontract Code	9Y3F	9Y2S	9Y30	9Y6Z
remium				
Individual	\$1,392.47	\$1,301.73	\$1,368.53	\$1,279.17
Individual + Spouse	\$2,784.94	\$2,603.46	\$2,737.06	\$2,558.34
Individual + Child(ren)	\$2,367.20	\$2,212.94	\$2,326.50	\$2,174.59
Family	\$3,968.54	\$3,709.93	\$3,900.31	\$3,645.63
an Name	Anthem Platinum Blue Access EPO 20/40 0% WH, Dep 29	Anthem Platinum Connection EPO 20/40 0% WH, Dep 29	Anthem Platinum Blue Access EPO 15/35 300 10% WH, Dep 29	Anthem Platinum Connection EPO 15/35 300 109 Dep 29
ontract Code	9Y4H	9Y66	9Y4V	9Y6E
hanced Embedded Dental and Vision Premium				
Individual	\$1,415.66	\$1,323.92	\$1,391.97	\$1,301.73
Individual + Spouse	\$2,831.32	\$2,647.84	\$2,783.94	\$2,603.46
Individual + Child(ren)	\$2,406.62	\$2,250.66	\$2,366.35	\$2,212.94
Family	\$4,034.63	\$3,773.17	\$3,967.11	\$3,709.93
an Details				
Network	Blue Access	Connection	Blue Access	Connection
National Access via Bluecard Program	Full Access	Full Access	Full Access	Full Access
Gatekeeper	No	No	No	No
Rx Network	Base with R90	Advantage with R90	Base with R90	Advantage with R90
Formulary	Traditional Open	Select	Traditional Open	Select
Creditability Coverage Status	Pass	Pass	Pass	Pass
Embedded / Non-Embedded Medical Deductible	Embedded	Embedded	Embedded	Embedded
an Benefits				
	¢o/¢o	¢o/¢o	\$200/\$500	÷200/±500
INN Deductible (Ind / Fam)	\$0/\$0	\$0/\$0	\$300/\$600	\$300/\$600
OON Deductible (Ind / Fam)	-	-	-	- -
INN Coinsurance	0%	0%	10%	10%
OON Coinsurance	- -			-
INN Out of Pocket Max (Ind / Fam)	\$3,000/\$6,000	\$3,000/\$6,000	\$3,200/\$6,400	\$3,200/\$6,400
OON Out of Pocket Max (Ind / Fam)	-	-	-	-
Preferred Virtual PCP: TeleHealth & Medical Chat via	\$0	\$0	\$0	\$0
KHealth/LHO	\$20	\$20	\$15	\$15
Primary Care Visit	\$20 \$40	\$20 \$40	\$15 \$35	\$35
Specialist Visit				•
Emergency Room	\$300	\$300	Ded, then 10%	Ded, then 10%
Urgent Care	\$50	\$50	\$50	\$50
Inpatient Facility	\$500	\$500	Ded, then 10%	Ded, then 10%
Ambulatory Surgical Center/Outpatient Facility Surgery	\$50/\$500	\$50/\$500	Ded, then \$50 Copay/Ded, then 10%	Ded, then \$50 Copay/Ded, then 10%
Preferred Lab / Preferred Office Lab	\$0	\$0	\$0	\$0
INN Lab (Office; Outpatient Hospital)	\$0/\$0	\$0/\$0	\$20/\$25	\$20/\$25
INN X-Ray (Office; Outpatient Hospital)	\$50/\$150	\$50/\$150	Ded, then \$75 Copay/Ded, then 10%	Ded, then \$75 Copay/Ded, then 10%
INN Adv Diagnostic Imaging (Office; Outpatient Hospital)	\$150/\$250	\$150/\$250	Ded, then \$150 Copay/Ded, then 10%	Ded, then \$150 Copay/Ded, then 10%
Rx Deductible	Tiers 2 & 3, \$100/\$200	Tiers 2 & 3, \$100/\$200	Tiers 2 & 3, \$100/\$200	Tiers 2 & 3, \$100/\$200
Rx Copay (Tier $1/2/3$)	\$10/\$35/\$70 and Blue Shield is the trade name of Anthem HealthChoice HMO, Inc. and Anthem	\$10/\$35/\$70 n HealthChoice Assurance, Inc. Anthem Blue Cross and Blue Shield HP is the trade n	\$10/\$35/\$70 name of Anthem HP, LLC. Independent licensees of the Blue Cross and Blue Shield	\$10/\$35/\$70 Association. Anthem is a registered trademark of Anthem Insurance Cor



Plan Name	Anthem Gold EPO 25/50 0%, Dep 29	Anthem Gold Blue Access EPO 25/50 0%, Dep 29	Anthem Gold Connection EPO 25/50 0%, Dep 29	Anthem Gold EPO 50/55 1000 10%, Dep 29
Contract Code	9ТРҮ	9TSS	9TS3	9 Y4 E
emium				
Individual	\$1,378.31	\$1,264.51	\$1,182.29	\$1,315.02
Individual + Spouse	\$2,756.62	\$2,529.02	\$2,364.58	\$2,630.04
Individual + Child(ren)	\$2,343.13	\$2,149.67	\$2,009.89	\$2,235.53
Family	\$3,928.18	\$3,603.85	\$3,369.53	\$3,747.81
in Name	Anthem Gold EPO 25/50 0% WH, Dep 29	Anthem Gold Blue Access EPO 25/50 0% WH, Dep 29	Anthem Gold Connection EPO 25/50 0% WH, Dep 29	Anthem Gold EPO 50/55 1000 10% WH, Dep 29
entract Code	9TTE	9ТТК	9TP2	9Y5D
anced Embedded Dental and Vision Premium				
Individual	\$1,403.25	\$1,291.20	\$1,204.47	\$1,340.33
Individual + Spouse	\$2,806.50	\$2,582.40	\$2,408.94	\$2,680.66
Individual + Child(ren)	\$2,385.53	\$2,195.04	\$2,047.60	\$2,278.56
Family	\$3,999.26	\$3,679.92	\$3,432.74	\$3,819.94
n Details				
Network	PPO/EPO	Blue Access	Connection	PPO/EPO
National Access via Bluecard Program	Full Access	Full Access	Full Access	Full Access
Gatekeeper	No	No	No	No
Rx Network	Base with R90	Base with R90	Advantage with R90	Base with R90
ormulary	Traditional Open	Traditional Open	Select	Traditional Open
Creditability Coverage Status	Pass	Pass	Pass	Pass
Embedded / Non-Embedded Medical Deductible	Embedded	Embedded	Embedded	Embedded
n Benefits				
INN Deductible (Ind / Fam)	\$0/\$0	\$0/\$0	\$0/\$0	\$1,000/\$2,000
OON Deductible (Ind / Fam)				
NN Coinsurance	0%	0%	0%	10%
OON Coinsurance				
NN Out of Pocket Max (Ind / Fam)	\$8,700/\$17,400	\$8,700/\$17,400	\$8,500/\$17,000	\$7,000/\$14,000
OON Out of Pocket Max (Ind / Fam)		-		-
Preferred Virtual PCP: TeleHealth & Medical Chat via KHealth/LHO	\$0	\$0	\$0	\$0
Primary Care Visit	\$25	\$25	\$25	\$50
Specialist Visit	\$50	\$50	\$50	\$55
Emergency Room	\$750	\$750	, \$750	Ded, then \$500 Copay
Urgent Care	, \$50	, \$50	, \$50	\$60
npatient Facility	\$500	\$500	\$500	Ded, then 10%
mbulatory Surgical Center/Outpatient Facility Surgery	\$150/\$500	\$150/\$500	\$150/\$500	Ded, then \$150 Copay/Ded, then \$300 Copa
referred Lab / Preferred Office Lab	\$0	\$0	\$0	\$0
NN Lab (Office; Outpatient Hospital)	\$0/\$0	\$0/\$0	\$0/\$0	\$0/\$0
NN X-Ray (Office; Outpatient Hospital)	\$50/\$150	\$50/\$150	\$50/\$150	Ded, then \$50 Copay/Ded, then \$150 Copa
INN Adv Diagnostic Imaging (Office; Outpatient Hospital)	\$150/\$250	\$150/\$250	\$150/\$250	Ded, then \$150 Copay/Ded, then \$250 Copa
Rx Deductible	Tiers 2 & 3, \$150/\$300	Tiers 2 & 3, \$150/\$300	Tiers 2 & 3, \$150/\$300	Tiers 2 & 3, \$150/\$300
Rx Copay (Tier 1 / 2 / 3)	\$10/\$65/\$90	\$10/\$65/\$90	\$10/\$65/\$90 name of Anthem HP, LLC. Independent licensees of the Blue Cross and Blue Shield (\$10/\$40/\$80

1) Anthem Blue Cross and Blue Shield is the trade name of Anthem HealthChoice HMO, Inc. and Anthem HealthChoice Assurance, Inc. Anthem Blue Cross and Blue Shield IP is the trade name of Anthem HP; LLC. Independent licensees of the Blue Cross and Blue Shield Association. Anthem is a registered trademark of Anthem Insurance Companies, Inc.




lan Name	Anthem Gold Blue Access EPO 50/55 1000 0%, Dep 29	Anthem Gold Connection EPO 50/55 1000 0%, Dep 29	Anthem Gold EPO 25/40 1500 20%, Dep 29	Anthem Gold EPO 20/50 1600 10% w/HSA, Dep 29
ontract Code	9TQN	9TPN	9Y3Q	9TT1
remium				
Individual	\$1,225.53	\$1,145.19	\$1,297.09	\$1,263.25
Individual + Spouse	\$2,451.06	\$2,290.38	\$2,594.18	\$2,526.50
Individual + Child(ren)	\$2,083.40	\$1,946.82	\$2,205.05	\$2,147.53
Family	\$3,492.76	\$3,263.79	\$3,696.71	\$3,600.26
an Name	Anthem Gold Blue Access EPO 50/55 1000 0% WH, Dep 29	Anthem Gold Connection EPO 50/55 1000 0% WH, Dep 29	Anthem Gold EPO 25/40 1500 20% WH, Dep 29	Anthem Gold EPO 20/50 1600 10% w/HSA WH, Dep
ontract Code	9TRW	9TSM	9Y6Q	9TPF
hanced Embedded Dental and Vision Premium				
Individual	\$1,248.96	\$1,167.75	\$1,322.54	\$1,288.57
Individual + Spouse	\$2,497.92	\$2,335.50	\$2,645.08	\$2,577.14
Individual + Child(ren)	\$2,123.23	\$1,985.18	\$2,248.32	\$2,190.57
Family	\$3,559.54	\$3,328.09	\$3,769.24	\$3,672.42
an Details				
Network	Blue Access	Connection	PPO/EPO	PPO/EPO
National Access via Bluecard Program	Full Access	Full Access	Full Access	Full Access
Gatekeeper	No	No	No	No
Rx Network	Base with R90	Advantage with R90	Base with R90	Base with R90
Formulary	Traditional Open	Select	Traditional Open	Traditional Open
Creditability Coverage Status	Pass	Pass	Pass	Pass
Embedded / Non-Embedded Medical Deductible	Embedded	Embedded	Embedded	Non-Embedded
an Benefits				
INN Deductible (Ind / Fam)	\$1,000/\$2,000	\$1,000/\$2,000	\$1,500/\$3,000	\$1,600/\$3,200
OON Deductible (Ind / Fam)	-	-	-	-
INN Coinsurance	0%	0%	20%	10%
OON Coinsurance	-	-	-	-
INN Out of Pocket Max (Ind / Fam)	\$7,000/\$14,000	\$7,000/\$14,000	\$7,000/\$14,000	\$5,100/\$10,200
OON Out of Pocket Max (Ind / Fam)	-	-	-	=
Preferred Virtual PCP: TeleHealth & Medical Chat via	\$0	\$0	\$0	Ded, then \$0
KHealth/LHO				
Primary Care Visit	\$50	\$50	\$25	Ded, then \$20 Copay
Specialist Visit	\$55	\$55	\$40	Ded, then \$50 Copay
Emergency Room	Ded, then \$500 Copay	Ded, then \$500 Copay	Ded, then \$500 Copay	Ded, then \$500 Copay
Urgent Care	\$60	\$60	\$60	Ded, then \$100 Copay
Inpatient Facility	Ded, then \$500 Copay	Ded, then \$500 Copay	Ded, then 20%	Ded, then \$1,000 Copay
Ambulatory Surgical Center/Outpatient Facility Surgery	Ded, then \$150 Copay/Ded, then \$300 Copay	Ded, then \$150 Copay/Ded, then \$300 Copay	Ded, then \$150 Copay/Ded, then \$250 Copay	Ded, then \$300 Copay/Ded, then \$500 Copay
Preferred Lab / Preferred Office Lab	\$0	\$0	\$0	Ded, then \$0
INN Lab (Office; Outpatient Hospital)	\$0/\$0	\$0/\$0	\$0/\$0	Ded, then \$25 Copay/Ded, then \$25 Copay
INN X-Ray (Office; Outpatient Hospital)	Ded, then \$50 Copay/Ded, then \$150 Copay	Ded, then \$50 Copay/Ded, then \$150 Copay	Ded, then \$50 Copay/Ded, then \$150 Copay	Ded, then \$50 Copay/Ded, then \$150 Copay
INN Adv Diagnostic Imaging (Office; Outpatient Hospital)	Ded, then \$150 Copay/Ded, then \$250 Copay	Ded, then \$150 Copay/Ded, then \$250 Copay	Ded, then \$150 Copay/Ded, then \$250 Copay	Ded, then \$150 Copay/Ded, then \$250 Copay
Rx Deductible	Tiers 2 & 3, \$150/\$300	Tiers 2 & 3, \$150/\$300	Tiers 2 & 3, \$150/\$300	Med Ded



lan Name	Anthem Gold Blue Access EPO 20/50 1600 10% w/HSA, Dep 29	Anthem Gold EPO 15/35 1750 10%, Dep 29	Anthem Gold Blue Access EPO 15/35 1750 10%, Dep 29	Anthem Gold EPO 25/45 1850 20%, Dep 29
ontract Code	A7GT	9TQ4	A7DY	9TRF
remium				
Individual	\$1,158.97	\$1,292.71	\$1,185.92	\$1,283.43
Individual + Spouse	\$2,317.94	\$2,585.42	\$2,371.84	\$2,566.86
Individual + Child(ren)	\$1,970.25	\$2,197.61	\$2,016.06	\$2,181.83
Family	\$3,303.06	\$3,684.22	\$3,379.87	\$3,657.78
an Name	Anthem Gold Blue Access EPO 20/50 1600 10% w/HSA WH, Dep 29	Anthem Gold EPO 15/35 1750 10% WH, Dep 29	Anthem Gold Blue Access EPO 15/35 1750 10% WH, Dep 29	Anthem Gold EPO 25/45 1850 20% WH, Dep 2
ontract Code	A7GD	9TR9	A7F9	9TQG
nanced Embedded Dental and Vision Premium				
Individual	\$1,182.41	\$1,318.02	\$1,209.48	\$1,308.88
Individual + Spouse	\$2,364.82	\$2,636.04	\$2,418.96	\$2,617.76
Individual + Child(ren)	\$2,010.10	\$2,240.63	\$2,056.12	\$2,225.10
Family	\$3,369.87	\$3,756.36	\$3,447.02	\$3,730.31
an Details				
Network	Blue Access	PPO/EPO	Blue Access	PPO/EPO
National Access via Bluecard Program	Full Access	Full Access	Full Access	Full Access
Satekeeper	No	No	No	No
Rx Network	Base with R90	Base with R90	Base with R90	Base with R90
Formulary	Traditional Open	Traditional Open	Traditional Open	Traditional Open
Creditability Coverage Status	Pass	Pass	Pass	Pass
Embedded / Non-Embedded Medical Deductible	Non-Embedded	Embedded	Embedded	Embedded
in Benefits				
	<u> </u>	¢1.750/¢3.500	ć1 750 lć2 500	¢1.050/¢2.700
INN Deductible (Ind / Fam)	\$1,600/\$3,200	\$1,750/\$3,500	\$1,750/\$3,500	\$1,850/\$3,700
OON Deductible (Ind / Fam)	-	-	100/	- 200/
NN Coinsurance	10%	10%	10%	20%
OON Coinsurance	-	-	-	-
NN Out of Pocket Max (Ind / Fam)	\$5,100/\$10,200	\$8,700/\$17,400	\$8,700/\$17,400	\$6,500/\$13,000
OON Out of Pocket Max (Ind / Fam)	-	-	-	-
Preferred Virtual PCP: TeleHealth & Medical Chat via KHealth/LHO	Ded, then \$0	\$0	\$0	\$0
Primary Care Visit	Ded, then \$20 Copay	\$15	\$15	\$25
Specialist Visit	Ded, then \$50 Copay	\$35	\$35	\$45
Emergency Room	Ded, then \$500 Copay	Ded, then \$750 Copay	Ded, then \$750 Copay	Ded, then \$750 Copay
Jrgent Care	Ded, then \$100 Copay	\$60	\$60	\$60
npatient Facility	Ded, then \$1,000 Copay	Ded, then 10%	Ded, then 10%	Ded, then 20%
Ambulatory Surgical Center/Outpatient Facility Surgery	Ded, then \$300 Copay/Ded, then \$500 Copay	Ded, then \$150 Copay/Ded, then \$300 Copay	Ded, then \$150 Copay/Ded, then \$300 Copay	Ded, then \$150 Copay/Ded, then \$500 Copa
Preferred Lab / Preferred Office Lab	Ded, then \$0	\$0	\$0	\$0
NN Lab (Office; Outpatient Hospital)	Ded, then \$25 Copay/Ded, then \$25 Copay	\$0/\$0	\$0/\$0	\$0/\$0
INN X-Ray (Office; Outpatient Hospital)	Ded, then \$50 Copay/Ded, then \$150 Copay	Ded, then \$50 Copay/Ded, then \$150 Copay	Ded, then \$50 Copay/Ded, then \$150 Copay	Ded, then \$50 Copay/Ded, then \$150 Copa
INN Adv Diagnostic Imaging (Office; Outpatient Hospital)	Ded, then \$150 Copay/Ded, then \$250 Copay	Ded, then \$150 Copay/Ded, then \$250 Copay	Ded, then \$150 Copay/Ded, then \$250 Copay	Ded, then \$150 Copay/Ded, then \$250 Copa
Rx Deductible Rx Copay (Tier 1 / 2 / 3)	Med Ded \$10/\$40/\$80	Tiers 2 & 3, \$150/\$300 \$10/\$40/\$80	Tiers 2 & 3, \$150/\$300 \$10/\$40/\$80	Tiers 2 & 3, \$150/\$300 \$10/\$50/\$90



an Name	Anthem Gold Blue Access EPO 25/45 1850 20%, Dep 29	Anthem Gold Connection EPO 25/45 1850 20%, Dep 29	Anthem Gold Healthy New York Blue Access GEPO 25/40 600 0%, Dep 29	Anthem Silver Blue Access EPO 60/125 0%, Dep 2
ontract Code	A7FK	9ТQҮ	9Y1M	A2W5
emium				
Individual	\$1,177.52	\$1,100.19	\$987.39	\$1,122.50
Individual + Spouse	\$2,355.04	\$2,200.38	\$1,974.78	\$2,245.00
Individual + Child(ren)	\$2,001.78	\$1,870.32	\$1,678.56	\$1,908.25
Family	\$3,355.93	\$3,135.54	\$2,814.06	\$3,199.13
ın Name	Anthem Gold Blue Access EPO 25/45 1850 20% WH, Dep 29	Anthem Gold Connection EPO 25/45 1850 20% WH, Dep 29	Not Offered	Anthem Silver Blue Access EPO 60/125 0% WH, Dep
ontract Code	А7НМ	9TS8		A2YW
nanced Embedded Dental and Vision Premium				
Individual	\$1,201.09	\$1,122.88		\$1,145.69
Individual + Spouse	\$2,402.18	\$2,245.76		\$2,291.38
Individual + Child(ren)	\$2,041.85	\$1,908.90		\$1,947.67
Family	\$3,423.11	\$3,200.21		\$3,265.22
n Details				
Network	Blue Access	Connection	Blue Access	Blue Access
National Access via Bluecard Program	Full Access	Full Access	Full Access	Full Access
Gatekeeper	No	No	Yes	No
Rx Network	Base with R90	Advantage with R90	Base with R90	Base with R90
Formulary	Traditional Open	Select	Select	Traditional Open
Creditability Coverage Status	Pass	Pass	Pass	Pass
Embedded / Non-Embedded Medical Deductible	Embedded	Embedded	Embedded	Embedded
an Benefits				
INN Deductible (Ind / Fam)	\$1,850/\$3,700	\$1,850/\$3,700	\$600/\$1,200	\$0/\$0
OON Deductible (Ind / Fam)	\$1,050,\$5,700 -	-	-	-
INN Coinsurance	20%	20%	0%	0%
OON Coinsurance	-	-	-	-
INN Out of Pocket Max (Ind / Fam)	\$6,500/\$13,000	\$6,500/\$13,000	\$5,900/\$11,800	\$9,450/\$18,900
OON Out of Pocket Max (Ind / Fam)	-	-	-	-
Preferred Virtual PCP: TeleHealth & Medical Chat via KHealth/LHO	\$0	\$0	\$0/Ded, then \$25 Copay	\$0
Primary Care Visit	\$25	\$25	Ded, then \$25 Copay	\$60
Specialist Visit	\$45	\$45	Ded, then \$40 Copay	\$125
Emergency Room	Ded, then \$750 Copay	Ded, then \$750 Copay	Ded, then \$150 Copay	\$2,800
Urgent Care	\$60	\$60	Ded, then \$60 Copay	\$125
npatient Facility	Ded. then 20%	Ded, then 20%	Ded, then \$1,000 Copay	\$2,800
	Ded, then \$150 Copay/Ded, then \$500 Copay	'	Ded, then \$1,000 Copay	\$500/\$1,000
Ambulatory Surgical Center/Outpatient Facility Surgery Preferred Lab / Preferred Office Lab	\$0	Ded, then \$150 Copay/Ded, then \$500 Copay \$0	Ded, then \$25 Copay	\$500/\$1,000
INN Lab (Office; Outpatient Hospital)	\$0 \$0/\$0	\$0/\$0		
INN Lab (Office; Outpatient Hospital) INN X-Ray (Office; Outpatient Hospital)	\$0/\$0 Ded, then \$50 Copay/Ded, then \$150 Copay		Ded, then \$25 Copay/Ded, then \$40 Copay	\$60/\$20 \$150/\$150
INN Adv Diagnostic Imaging (Office; Outpatient Hospital)	Ded, then \$150 Copay/Ded, then \$250 Copay	Ded, then \$50 Copay/Ded, then \$150 Copay Ded, then \$150 Copay/Ded, then \$250 Copay	Ded, then \$25 Copay/Ded, then \$40 Copay Ded, then \$40 Copay/Ded, then \$40 Copay	\$250/\$250
Rx Deductible Rx Copay (Tier 1 / 2 / 3)	Tiers 2 & 3, \$150/\$300 \$10/\$50/\$90	Tiers 2 & 3, \$150/\$300 \$10/\$50/\$90	NA \$10/\$35/\$70	NA \$15/\$65/\$95



Plan Name	Anthem Silver Connection EPO 60/125 0%, Dep 29	Anthem Silver EPO 40/70 2600 30%, Dep 29	Anthem Silver Blue Access EPO 40/70 2600 30%, Dep 29	Antnem Silver Connection EPO 40/70 2600 30%, Dep 2
Contract Code	A2Z7	A2WK	A2SF	A2V5
remium				
Individual	\$1,048.68	\$1,155.84	\$1,060.46	\$990.52
Individual + Spouse	\$2,097.36	\$2,311.68	\$2,120.92	\$1,981.04
Individual + Child(ren)	\$1,782.76	\$1,964.93	\$1,802.78	\$1,683.88
Family	\$2,988.74	\$3,294.14	\$3,022.31	\$2,822.98
an Name	Anthem Silver Connection EPO 60/125 0% WH, Dep 29	Anthem Silver EPO 40/70 2600 30% WH, Dep 29	Anthem Silver Blue Access EPO 40/70 2600 30% WH, Dep 29	Anthem Silver Connection EPO 40/70 2600 30% WH 29
ontract Code	A2XB	A2YP	A2P4	A2XN
hanced Embedded Dental and Vision Premium				
Individual	\$1,070.99	\$1,181.41	\$1,084.15	\$1,013.21
Individual + Spouse	\$2,141.98	\$2,362.82	\$2,168.30	\$2,026.42
Individual + Child(ren)	\$1,820.68	\$2,008.40	\$1,843.06	\$1,722.46
Family	\$3,052.32	\$3,367.02	\$3,089.83	\$2,887.65
ın Details				
Network	Connection	PPO/EPO	Blue Access	Connection
National Access via Bluecard Program	Full Access	Full Access	Full Access	Full Access
Gatekeeper	No	No	No	No
Rx Network	Advantage with R90	Base with R90	Base with R90	Advantage with R90
Formulary	Select	Traditional Open	Traditional Open	Select
Creditability Coverage Status	Pass	Pass	Pass	Pass
Embedded / Non-Embedded Medical Deductible	Embedded	Embedded	Embedded	Embedded
an Benefits				
INN Deductible (Ind / Fam)	\$0/\$0	\$2,600/\$5,200	\$2,600/\$5,200	\$2,600/\$5,200
OON Deductible (Ind / Fam)	-	<i>\$2,000,40,200</i>	-	-
INN Coinsurance	0%	30%	30%	30%
OON Coinsurance	-	-	-	=
INN Out of Pocket Max (Ind / Fam)	\$9,450/\$18,900	\$9,450/\$18,900	\$9,450/\$18,900	\$9,450/\$18,900
OON Out of Pocket Max (Ind / Fam)	-	\$3,430,\$10,300	-	-
Preferred Virtual PCP: TeleHealth & Medical Chat via KHealth/LHO	\$0	\$0	\$0	\$0
Primary Care Visit	\$60	\$40	\$40	\$40
Specialist Visit	\$125	\$70	\$70	\$70
Emergency Room	\$2,800	Ded, then \$500 Copay	Ded, then \$500 Copay	Ded, then \$500 Copay
Urgent Care	\$125	\$75	\$75	\$75
Inpatient Facility	\$2,800	Ded, then 30%	Ded, then 30%	Ded, then 30%
Ambulatory Surgical Center/Outpatient Facility Surgery	\$500/\$1,000	Ded, then \$150 Copay/Ded, then \$300 Copay	Ded, then \$150 Copay/Ded, then \$300 Copay	Ded, then \$150 Copay/Ded, then \$300 Copay
Preferred Lab / Preferred Office Lab	\$300/\$1,000	\$0	\$0	\$0
INN Lab (Office; Outpatient Hospital)	\$60/\$20	\$0/\$0	\$0/\$0	\$0/\$0
INN X-Ray (Office; Outpatient Hospital)	\$150/\$150	50/30 Ded, then \$50 Copay/Ded, then \$150 Copay		
INN Adv Diagnostic Imaging (Office; Outpatient Hospital)	\$250/\$250	Ded, then \$150 Copay/Ded, then \$250 Copay	Ded, then \$50 Copay/Ded, then \$150 Copay Ded, then \$150 Copay/Ded, then \$250 Copay	Ded, then \$50 Copay/Ded, then \$150 Copay Ded, then \$150 Copay/Ded, then \$250 Copay
Rx Deductible Rx Copay (Tier 1 / 2 / 3)	NA \$15/\$65/\$95	Tiers 2 & 3, \$200/\$400 \$35/\$70/\$100	Tiers 2 & 3, \$200/\$400 \$35/\$70/\$100 Ie name of Anthem HP, LLC. Independent licensees of the Blue Cross and Blue Shield As	Tiers 2 & 3, \$200/\$400 \$35/\$70/\$100

Plan Name	Anthem Silver EPO 20/50 3250 25% w/HSA, Dep 29	Anthem Silver Blue Access EPO 20/50 3250 25% w/HSA, Dep 29	Anthem Silver Connection EPO 20/50 3250 25% w/HSA, Dep 29	Anthem Silver EPO 40/80 3250 50%, Dep 29
Contract Code	A2UA	A2Q2	A2YJ	A2X8
remium				
Individual	\$1,122.25	\$1,029.63	\$961.70	\$1,108.34
Individual + Spouse	\$2,244.50	\$2,059.26	\$1,923.40	\$2,216.68
Individual + Child(ren)	\$1,907.83	\$1,750.37	\$1,634.89	\$1,884.18
Family	\$3,198.41	\$2,934.45	\$2,740.85	\$3,158.77
an Name	Anthem Silver EPO 20/50 3250 25% w/HSA WH, Dep 29	Anthem Silver Blue Access EPO 20/50 3250 25% w/HSA WH, Dep 29	Anthem Silver Connection EPO 20/50 3250 25% w/HSA WH, Dep 29	Anthem Silver EPO 40/80 3250 50% WH, Dep
ontract Code	A2UG	A2PT	A2V3	A2UP
anced Embedded Dental and Vision Premium				
Individual	\$1,147.82	\$1,053.32	\$984.38	\$1,133.91
Individual + Spouse	\$2,295.64	\$2,106.64	\$1,968.76	\$2,267.82
Individual + Child(ren)	\$1,951.29	\$1,790.64	\$1,673.45	\$1,927.65
Family	\$3,271.29	\$3,001.96	\$2,805.48	\$3,231.64
n Details				
Network	PPO/EPO	Blue Access	Connection	PPO/EPO
National Access via Bluecard Program	Full Access	Full Access	Full Access	Full Access
Satekeeper	No	No	No	No
Rx Network	Base with R90	Base with R90	Advantage with R90	Base with R90
ormulary	Traditional Open	Traditional Open	Select	Traditional Open
Creditability Coverage Status	Pass	Pass	Pass	Pass
Embedded / Non-Embedded Medical Deductible	Embedded	Embedded	Embedded	Embedded
in Benefits				
INN Deductible (Ind / Fam)	\$3,250/\$6,500	\$3,250/\$6,500	\$3,250/\$6,500	\$3,250/\$6,500
OON Deductible (Ind / Fam)	- -	-	\$5,250/\$0,500 -	-
NN Coinsurance	25%	25%	25%	50%
DON Coinsurance	2370	2570	2370	3070
NN Out of Pocket Max (Ind / Fam)	\$8,000/\$16,000	\$8,000/\$16,000	\$8,000/\$16,000	\$9,450/\$18,900
OON Out of Pocket Max (Ind / Fam)	-	\$8,000,\$10,000	-	-
Preferred Virtual PCP: TeleHealth & Medical Chat via KHealth/LHO	- Ded, then \$0	Ded, then \$0	Ded, then \$0	\$0
Primary Care Visit	Ded, then \$20 Copay	Ded, then \$20 Copay	Ded, then \$20 Copay	\$40
Specialist Visit	Ded, then \$50 Copay	Ded, then \$50 Copay	Ded, then \$50 Copay	\$80
Emergency Room	Ded, then \$500 Copay	Ded, then \$500 Copay	Ded, then \$500 Copay	Ded, then 50%
Jrgent Care	Ded, then \$100 Copay	Ded, then \$100 Copay	Ded, then \$100 Copay	\$80
npatient Facility	Ded, then \$1,500 Copay	Ded, then \$1,500 Copay	Ded, then \$1,500 Copay	Ded. then 50%
mbulatory Surgical Center/Outpatient Facility Surgery	Ded, then \$300 Copay/Ded, then \$500 Copay	Ded, then \$300 Copay/Ded, then \$500 Copay	Ded, then \$300 Copay/Ded, then \$500 Copay	Ded, then \$300 Copay/Ded, then 50%
Preferred Lab / Preferred Office Lab	Ded, then \$0	Ded, then \$0	Ded, then \$0	\$0
NN Lab (Office; Outpatient Hospital)	Ded, then \$25 Copay/Ded, then \$25 Copay	Ded, then \$25 Copay/Ded, then \$25 Copay	Ded, then \$25 Copay/Ded, then \$25 Copay	\$20/\$25
NN X-Ray (Office; Outpatient Hospital)	Ded, then \$50 Copay/Ded, then \$150 Copay	Ded, then \$50 Copay/Ded, then \$150 Copay	Ded, then \$50 Copay/Ded, then \$150 Copay	Ded, then \$75 Copay/Ded, then 50%
INN Adv Diagnostic Imaging (Office; Outpatient Hospital)	Ded, then \$150 Copay/Ded, then \$250 Copay	Ded, then \$150 Copay/Ded, then \$250 Copay	Ded, then \$150 Copay/Ded, then \$250 Copay	Ded, then \$150 Copay/Ded, then 50%
Rx Deductible	Med Ded	Med Ded	Med Ded	Tiers 2 & 3, \$200/\$400
Rx Copay (Tier 1 / 2 / 3) 1) Anthem Blue Cross	\$10/\$50/\$90 and Blue Shield is the trade name of Anthem HealthChoice HMO, Inc. and Anthem	\$10/\$50/\$90 HealthChoice Assurance, Inc. Anthem Blue Cross and Blue Shield HP is the trade na	\$10/\$50/\$90 ame of Anthem HP, LLC. Independent licensees of the Blue Cross and Blue Shield Asso	\$25/\$75/\$90 ociation. Anthem is a registered trademark of Anthem Insurance Com Blue Access network and require PCP selection within Anthem's NY sr



lan Name	Anthem Silver Blue Access EPO 40/80 3250 50%, Dep 29	Anthem Silver Connection EPO 40/80 3250 50%, Dep 29	Anthem Silver EPO 20/50 4000 30% w/HSA, Dep 29	Anthem Silver Blue Access EPO 20/50 4000 30% w Dep 29
ontract Code	A2PL	A2VU	A2VJ	A2QN
emium				
Individual	\$1,016.84	\$949.66	\$1,093.67	\$1,003.43
Individual + Spouse	\$2,033.68	\$1,899.32	\$2,187.34	\$2,006.86
Individual + Child(ren)	\$1,728.63	\$1,614.42	\$1,859.24	\$1,705.83
Family	\$2,897.99	\$2,706.53	\$3,116.96	\$2,859.78
n Name	Anthem Silver Blue Access EPO 40/80 3250 50% WH, Dep	Anthem Silver Connection EPO 40/80 3250 50% WH, Dep 29	Anthem Silver EPO 20/50 4000 30% w/HSA WH, Dep 29	Anthem Silver Blue Access EPO 20/50 4000 30% v WH, Dep 29
ntract Code	A2S0	A2Y6	A2XW	A2R4
anced Embedded Dental and Vision Premium				
ndividual	\$1,040.53	\$972.48	\$1,119.24	\$1,027.12
ndividual + Spouse	\$2,081.06	\$1,944.96	\$2,238.48	\$2,054.24
ndividual + Child(ren)	\$1,768.90	\$1,653.22	\$1,902.71	\$1,746.10
amily	\$2,965.51	\$2,771.57	\$3,189.83	\$2,927.29
Details				
letwork	Blue Access	Connection	PPO/EPO	Blue Access
ational Access via Bluecard Program	Full Access	Full Access	Full Access	Full Access
atekeeper	No	No	No	No
x Network	Base with R90	Advantage with R90	Base with R90	Base with R90
ormulary	Traditional Open	Select	Traditional Open	Traditional Open
reditability Coverage Status	Pass	Pass	Pass	Pass
mbedded / Non-Embedded Medical Deductible	Embedded	Embedded	Embedded	Embedded
n Benefits				
NN Deductible (Ind / Fam)	\$3,250/\$6,500	\$3,250/\$6,500	\$4,000/\$8,000	\$4,000/\$8,000
OON Deductible (Ind / Fam)	-	-	-	-
NN Coinsurance	50%	50%	30%	30%
ON Coinsurance	-	-	-	-
NN Out of Pocket Max (Ind / Fam)	\$9,450/\$18,900	\$9,450/\$18,900	\$8,000/\$16,000	\$8,000/\$16,000
OON Out of Pocket Max (Ind / Fam)	-		-	-
referred Virtual PCP: TeleHealth & Medical Chat via Health/LHO	\$0	\$0	Ded, then \$0	Ded, then \$0
rimary Care Visit	\$40	\$40	Ded, then \$20 Copay	Ded, then \$20 Copay
pecialist Visit	\$80	\$80	Ded, then \$50 Copay	Ded, then \$50 Copay
mergency Room	Ded, then 50%	Ded, then 50%	Ded, then \$500 Copay	Ded, then \$500 Copay
rgent Care	\$80	\$80	Ded, then \$100 Copay	Ded, then \$100 Copay
patient Facility	Ded, then 50%	Ded, then 50%	Ded, then \$1,500 Copay	Ded, then \$1,500 Copay
mbulatory Surgical Center/Outpatient Facility Surgery	Ded, then \$300 Copay/Ded, then 50%	Ded, then \$300 Copay/Ded, then 50%	Ded, then \$300 Copay/Ded, then \$500 Copay	Ded, then \$300 Copay/Ded, then \$500 Cop
referred Lab / Preferred Office Lab	\$0	\$0	Ded, then \$0	Ded, then \$0
NN Lab (Office; Outpatient Hospital)	\$20/\$25	\$20/\$25	Ded, then \$25 Copay/Ded, then \$25 Copay	Ded, then \$25 Copay/Ded, then \$25 Copa
NN X-Ray (Office; Outpatient Hospital)	Ded, then \$75 Copay/Ded, then 50%	Ded, then \$75 Copay/Ded, then 50%	Ded, then \$50 Copay/Ded, then \$150 Copay	Ded, then \$50 Copay/Ded, then \$150 Cop
INN Adv Diagnostic Imaging (Office; Outpatient Hospital)	Ded, then \$150 Copay/Ded, then 50%	Ded, then \$150 Copay/Ded, then 50%	Ded, then \$150 Copay/Ded, then \$250 Copay	Ded, then \$150 Copay/Ded, then \$250 Cop
Rx Deductible	Tiers 2 & 3, \$200/\$400	Tiers 2 & 3, \$200/\$400	Med Ded	Med Ded
Rx Copay (Tier 1 / 2 / 3)	\$25/\$75/\$90 and Blue Shield is the trade name of Anthem HealthChoice HMO, Inc. and Anthem H	\$25/\$75/\$90 HealthChoice Assurance, Inc. Anthem Blue Cross and Blue Shield HP is the trade or	\$10/\$50/\$90 ame of Anthem HP, LLC, Independent licensees of the Blue Cross and Blue Shield A	\$10/\$50/\$90



lan Name	Anthem Silver Connection EPO 50/100 4000 20% w/HSA, Dep 29	Anthem Silver Blue Access EPO 30/75 4550 50%, Dep 29	Anthem Bronze EPO 20/50 6100 50% w/HSA, Dep 29	Anthem Bronze Blue Access EPO 20/50 6100 50% w, Dep 29
ontract Code	A2W7	A2R2	9FVJ	9FS4
emium				
ndividual	\$932.49	\$1,010.83	\$998.55	\$916.20
ndividual + Spouse	\$1,864.98	\$2,021.66	\$1,997.10	\$1,832.40
ndividual + Child(ren)	\$1,585.23	\$1,718.41	\$1,697.54	\$1,557.54
amily	\$2,657.60	\$2,880.87	\$2,845.87	\$2,611.17
n Name	Anthem Silver Connection EPO 50/100 4000 20% w/HSA WH, Dep 29	Anthem Silver Blue Access EPO 30/75 4550 50% WH, Dep 29	Anthem Bronze EPO 20/50 6100 50% w/HSA WH, Dep 29	Anthem Bronze Blue Access EPO 20/50 6100 50% w WH, Dep 29
ntract Code	A2WR	A2QB	9FWL	9FTY
nced Embedded Dental and Vision Premium				
ndividual	\$955.30	\$1,034.64	\$1,024.36	\$940.14
ndividual + Spouse	\$1,910.60	\$2,069.28	\$2,048.72	\$1,880.28
ndividual + Child(ren)	\$1,624.01	\$1,758.89	\$1,741.41	\$1,598.24
amily	\$2,722.61	\$2,948.72	\$2,919.43	\$2,679.40
Details				
etwork	Connection	Blue Access	PPO/EPO	Blue Access
ational Access via Bluecard Program	Full Access	Full Access	Full Access	Full Access
atekeeper	No	No	No	No
x Network	Advantage with R90	Base with R90	Base with R90	Base with R90
ormulary	Select	Traditional Open	Traditional Open	Traditional Open
reditability Coverage Status	Pass	Pass	Fail	Fail
mbedded / Non-Embedded Medical Deductible	Embedded	Embedded	Embedded	Embedded
n Benefits				
NN Deductible (Ind / Fam)	\$4,000/\$8,000	\$4,550/\$9,100	\$6,100/\$12,200	\$6,100/\$12,200
ON Deductible (Ind / Fam)	\$ 1,000, \$0,000 -	÷ 1,550, \$5,150	-	φο,100, φ12,200 -
NN Coinsurance	20%	50%	50%	50%
ON Coinsurance	-	50%	-	-
IN Out of Pocket Max (Ind / Fam)	\$7,800/\$15,600	\$9,450/\$18,900	\$8,000/\$16,000	\$8,000/\$16,000
ON Out of Pocket Max (Ind / Fam)	÷7,000,715,000	\$5,450;\$10,500 -	-	-
referred Virtual PCP: TeleHealth & Medical Chat via Health/LHO	Ded, then \$0	\$0	Ded, then \$0	Ded, then \$0
rimary Care Visit	Ded, then \$50 Copay	\$30	Ded, then \$20 Copay	Ded, then \$20 Copay
pecialist Visit	Ded, then \$100 Copay	\$75	Ded, then \$50 Copay	Ded, then \$50 Copay
mergency Room	Ded, then \$500 Copay	Ded, then 50%	Ded, then \$500 Copay	Ded, then \$500 Copay
rgent Care	Ded, then \$100 Copay	\$75	Ded, then \$100 Copay	Ded, then \$100 Copay
patient Facility	Ded, then \$1,500 Copay	Ded, then 50%	Ded, then \$1,000 Copay	Ded, then \$1,000 Copay
nbulatory Surgical Center/Outpatient Facility Surgery	Ded, then \$300 Copay/Ded, then \$500 Copay	Ded, then \$300 Copay/Ded, then 50%	Ded, then \$300 Copay/Ded, then \$500 Copay	Ded, then \$300 Copay/Ded, then \$500 Copay
eferred Lab / Preferred Office Lab	Ded, then \$0	\$0	Ded, then \$0	Ded, then \$0
IN Lab (Office; Outpatient Hospital)	Ded, then \$25 Copay/Ded, then \$25 Copay	\$20/\$25	Ded, then \$25 Copay/Ded, then \$25 Copay	Ded, then \$25 Copay/Ded, then \$25 Copay
NN X-Ray (Office; Outpatient Hospital)	Ded, then \$50 Copay/Ded, then \$150 Copay	Ded, then \$75 Copay/Ded, then 50%	Ded, then \$50 Copay/Ded, then \$150 Copay	Ded, then \$50 Copay/Ded, then \$150 Copay
NN Adv Diagnostic Imaging (Office; Outpatient Hospital)	Ded, then \$150 Copay/Ded, then \$250 Copay	Ded, then \$150 Copay/Ded, then 50%	Ded, then \$150 Copay/Ded, then \$250 Copay	Ded, then \$150 Copay/Ded, then \$250 Copay
x Deductible x Copay (Tier 1 / 2 / 3)	Med Ded \$10/\$50/\$90	Tiers 2 & 3, \$200/\$400 \$25/\$75/\$90	Med Ded 50%/50%/	Med Ded 50%/50%/50%



Plan Name	Anthem Bronze Connection EPO 20/50 6100 50% w/HSA, Dep 29	Anthem Bronze Blue Access EPO 20/50 7000 50% w/HSA, Dep 29	Anthem Bronze Connection EPO 20/50 7000 50% w/HSA, Dep 29	Anthem Bronze Blue Access EPO 20/50 8450 50%, 29
Contract Code	9FТВ	9FXD	9FXW	B9XL
remium				
Individual	\$855.29	\$908.68	\$848.27	\$878.47
Individual + Spouse	\$1,710.58	\$1,817.36	\$1,696.54	\$1,756.94
Individual + Child(ren)	\$1,453.99	\$1,544.76	\$1,442.06	\$1,493.40
Family	\$2,437.58	\$2,589.74	\$2,417.57	\$2,503.64
n Name	Anthem Bronze Connection EPO 20/50 6100 50% w/HSA WH, Dep 29	Anthem Bronze Blue Access EPO 20/50 7000 50% w/HSA WH, Dep 29	Anthem Bronze Connection EPO 20/50 7000 50% w/HSA WH, Dep 29	Anthem Bronze Blue Access EPO 20/50 8450 50% Dep 29
ntract Code	B9X8	9FW1	B9WY	9FX3
anced Embedded Dental and Vision Premium				
Individual	\$878.35	\$932.49	\$871.08	\$902.41
ndividual + Spouse	\$1,756.70	\$1,864.98	\$1,742.16	\$1,804.82
ndividual + Child(ren)	\$1,493.20	\$1,585.23	\$1,480.84	\$1,534.10
Family	\$2,503.30	\$2,657.60	\$2,482.58	\$2,571.87
Details				
letwork	Connection	Blue Access	Connection	Blue Access
ational Access via Bluecard Program	Full Access	Full Access	Full Access	Full Access
atekeeper	No	No	No	No
x Network	Advantage with R90	Base with R90	Advantage with R90	Base with R90
ormulary	Select	Traditional Open	Select	Traditional Open
reditability Coverage Status	Fail	Fail	Fail	Fail
mbedded / Non-Embedded Medical Deductible	Embedded	Embedded	Embedded	Embedded
n Benefits				
NN Deductible (Ind / Fam)	\$6,100/\$12,200	\$7,000/\$14,000	\$7,000/\$14,000	\$8,450/\$16,900
ON Deductible (Ind / Fam)	-	-	- -	-
IN Coinsurance	50%	50%	50%	50%
ON Coinsurance	-	-	-	-
IN Out of Pocket Max (Ind / Fam)	\$8,000/\$16,000	\$8,000/\$16,000	\$8,000/\$16,000	\$9,100/\$18,200
ON Out of Pocket Max (Ind / Fam)	-	-	-	-
referred Virtual PCP: TeleHealth & Medical Chat via Health/LHO	Ded, then \$0	Ded, then \$0	Ded, then \$0	Ded, then \$0
rimary Care Visit	Ded, then \$20 Copay	Ded, then \$20 Copay	Ded, then \$20 Copay	Ded, then \$20 Copay
pecialist Visit	Ded, then \$50 Copay	Ded, then \$50 Copay	Ded, then \$50 Copay	Ded, then \$50 Copay
mergency Room	Ded, then \$500 Copay	Ded, then \$300 Copay	Ded, then \$300 Copay	Ded, then \$300 Copay
rgent Care	Ded, then \$100 Copay	Ded, then \$100 Copay	Ded, then \$100 Copay	Ded, then \$100 Copay
patient Facility	Ded, then \$1,000 Copay	Ded, then \$500 Copay	Ded, then \$500 Copay	Ded, then \$500 Copay
nbulatory Surgical Center/Outpatient Facility Surgery	Ded, then \$300 Copay/Ded, then \$500 Copay	Ded, then \$300 Copay/Ded, then \$500 Copay	Ded, then \$300 Copay/Ded, then \$500 Copay	Ded, then \$300 Copay/Ded, then \$500 Copa
eferred Lab / Preferred Office Lab	Ded, then \$0	Ded, then \$0	Ded, then \$0	Ded, then \$0
N Lab (Office; Outpatient Hospital)	Ded, then \$25 Copay/Ded, then \$25 Copay	Ded, then \$25 Copay/Ded, then \$25 Copay	Ded, then \$25 Copay/Ded, then \$25 Copay	Ded, then \$25 Copay/Ded, then \$25 Copay
N X-Ray (Office; Outpatient Hospital)	Ded, then \$50 Copay/Ded, then \$150 Copay	Ded, then \$50 Copay/Ded, then \$150 Copay	Ded, then \$50 Copay/Ded, then \$150 Copay	Ded, then \$50 Copay/Ded, then \$150 Copa
NN Adv Diagnostic Imaging (Office; Outpatient Hospital)	Ded, then \$150 Copay/Ded, then \$250 Copay	Ded, then \$150 Copay/Ded, then \$250 Copay	Ded, then \$150 Copay/Ded, then \$250 Copay	Ded, then \$150 Copay/Ded, then \$250 Copa
x Deductible	Med Ded	Med Ded	Med Ded	Med Ded
x Copay (Tier 1 / 2 / 3)	50%/50%/50% and Blue Shield is the trade name of Anthem HealthChoice HMO, Inc. and Anthem	50%/50%/50%	50%/50%/50% ame of Anthem HP, LLC. Independent licensees of the Blue Cross and Blue Shield As	50%/50%/50%

Plan Name	Anthem Bronze Connection EPO 20/50 8450 50%, Dep 29
Contract Code	9FV0
Premium	
Individual	\$819.94
Individual + Spouse	\$1,639.88
Individual + Child(ren)	\$1,393.90
Family	\$2,336.83
Plan Name	Anthem Bronze Connection EPO 20/50 8450 50% WH, Dep 29
Contract Code	9FVT
Enhanced Embedded Dental and Vision Premium	
Individual	\$843.00
Individual + Spouse	\$1,686.00
Individual + Child(ren)	\$1,433.10
Family	\$2,402.55
Plan Details	
Network	Connection
National Access via Bluecard Program	Full Access
Gatekeeper	No
Rx Network	Advantage with R90
Formulary	Select
Creditability Coverage Status	Fail
Embedded / Non-Embedded Medical Deductible	Embedded
Plan Benefits	
INN Deductible (Ind / Fam)	\$8,450/\$16,900
OON Deductible (Ind / Fam)	-
INN Coinsurance	50%
OON Coinsurance	-
INN Out of Pocket Max (Ind / Fam)	\$9,100/\$18,200
OON Out of Pocket Max (Ind / Fam)	•
Preferred Virtual PCP: TeleHealth & Medical Chat via KHealth/LHO	Ded, then \$0
Primary Care Visit	Ded, then \$20 Copay
Specialist Visit	Ded, then \$50 Copay
Emergency Room	Ded, then \$300 Copay
Urgent Care	Ded, then \$100 Copay
Inpatient Facility	Ded, then \$500 Copay
Ambulatory Surgical Center/Outpatient Facility Surgery	Ded, then \$300 Copay/Ded, then \$500 Copay
Preferred Lab / Preferred Office Lab	Ded, then \$0
INN Lab (Office; Outpatient Hospital)	Ded, then \$25 Copay/Ded, then \$25 Copay
INN X-Ray (Office; Outpatient Hospital)	Ded, then \$50 Copay/Ded, then \$150 Copay
INN Adv Diagnostic Imaging (Office; Outpatient Hospital)	Ded, then \$150 Copay/Ded, then \$250 Copay
Rx Deductible	Med Ded
Rx Copay (Tier 1 / 2 / 3)	50%/50%/50%
1) Anthem Blue Cross a	arrance, Inc. Anthem Blue Cross and Blue Shield HP is the trade name of Anthem HP, LLC. Independent licensees of the Blue Cross and Blue Shield Association. Anthem is a registered trademark of Anthem insurance Companies, Inc.

¹⁾ Anthem Blue Cross arrance, Inc. Anthem Blue Cross and Blue Shield HP is the trade name of Anthem HP, LLC. Independent licensees of the Blue Cross and Blue Shield Association. Anthem is a registered trademark of Anthem Insurance Companies, Inc.

2) Healthy New York Plans use the Blue Access network and require PCP selection within Anthem's NY service area.